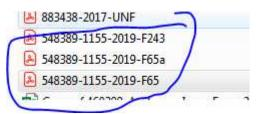
Instructions on merging PDF files together

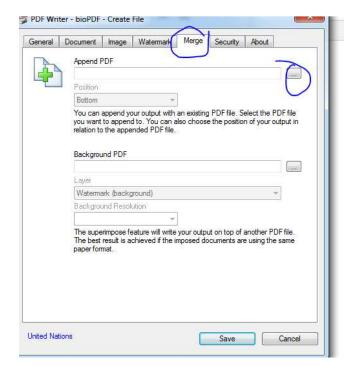
1. Make sure you have all the PDF files together.



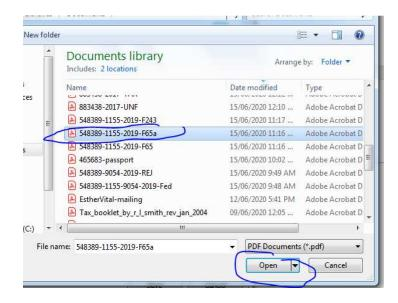
2. Open one of the PDF file and click to print to PDF. Change the name.

General	Document Image Watermark Merge Security About	
	Option Set	P
in the second	(Default)	
	Format	
	PDF 🔹	
	File Name	
	C:\Users\FIOS Training\Documents\548389-1155-2019-UNF.pd	
	Open destination folder after creation	
	Open the document after creation	te
	Append if output exists	
		-
		ч

3. Click to tab Merge



4. Then click to the one you want to merge together, then to open



You can go to add more files. Click to the ... again
 PDF Writer - bioPDF - Create File

A	Append PDF			
	A REPORT OF A REPORT OF			1
	C:\LIsers\FIOS Training\Do	ocuments\54838	9-1155-201	9-F65a.pdf
	Position			
	Bottom			
	you want to append to. You relation to the appended PD Background PDF			
	Layer			
	Watemark (background)			T
	Background Resolution			
		*		
	The superimpose feature wil The best result is achieved i paper format.			

			S. 80.00
New f			= • 🔟
s	Documents library	Arrang	e by: Folder 🔻
р	Includes: 2 locations	Anding	c by. Torder
loads	Name	Date modified	Туре
t Places	A 883438-2017-UNE	15/06/2020 12:10	Adobe Acrobat
ive	548389-1155-2019-F243	15/06/2020 11:17	
	548389-1155-2019-F65a	15/06/2020 11:16	Adobe Acrobat
	🔊 548389-1155-2019-F65	15/06/2020 11:16	Adobe Acrobat
nents	A65683-passport	15/06/2020 10:02	Adobe Acrobat
PC	🔊 548389-9054-2019-REJ	15/06/2020 9:49 AM	Adobe Acrobat
	🔊 548389-1155-9054-2019-Fed	15/06/2020 9:48 AM	Adobe Acrobat
12	EstherVital-mailing	12/06/2020 5:41 PM	Adobe Acrobat
er	Tax_booklet_by_r_l_smith_rev_jan_2004	09/06/2020 12:05	
Disk (C:)	₹ 1 0017 E65	21 /05 /2020 11:55	Adaba Acrobat
FI	le name: 548389-1155-2019-F243	▼ PDF Document	s (*.pdf)
		Open	Cancel
	The second		
	Append PDF		
	Append PDF C:\Users\FIOS Training\Documents\548389-1	155-2019-F65a.pdf	
		155-2019-F65a.pdf	
	C:\Users\FIOS Training\Documents\548389-1	155-2019-F659.pdf	
	C:\Users\FIOS Training\Documents\548389-1 Position Top		
(C:\Users\FIOS Training\Documents\548389-1 Position You can append your output with an existing Pl you want to append to. You can also choose th	DF file. Select the PDF fi	
(C:\Users\FIOS Training\Documents\548389-1 Position Top You can append your output with an existing PI	DF file. Select the PDF fi	
(C:\Users\FIOS Training\Documents\548389-1 Position You can append your output with an existing PI you want to append to. You can also choose the relation to the appended PDF file.	DF file. Select the PDF fi	
(C:\Users\FIOS Training\Documents\548389-1 Position You can append your output with an existing Pl you want to append to. You can also choose th	DF file. Select the PDF fi	
(C:\Users\FIOS Training\Documents\548389-1 Position You can append your output with an existing Pl you want to append to. You can also choose the relation to the appended PDF file. Background PDF	DF file. Select the PDF fi	
(C:\Users\FIOS Training\Documents\548389-1 Position You can append your output with an existing Pl you want to append to. You can also choose the relation to the appended PDF file. Background PDF Layer	DF file. Select the PDF fi	
(C:\Users\FIOS Training\Documents\548389-1 Position Top You can append your output with an existing Pl you want to append to. You can also choose the relation to the appended PDF file. Background PDF Layer Watermark (background)	DF file. Select the PDF fi	
(C:\Users\FIOS Training\Documents\548389-1 Position You can append your output with an existing Pl you want to append to. You can also choose the relation to the appended PDF file. Background PDF Layer	DF file. Select the PDF fi	
(C:\Users\FIOS Training\Documents\548389-1 Position You can append your output with an existing Pl you want to append to. You can also choose the relation to the appended PDF file. Background PDF Layer Watemark (background) Background Resolution	DF file. Select the PDF file position of your output	
(C:\Users\FIOS Training\Documents\548389-1 Position You can append your output with an existing PI you want to append to. You can also choose the relation to the appended PDF file. Background PDF Layer Watemark (background) Background Resolution The superimpose feature will write your output to	DF file. Select the PDF file position of your output	
(C:\Users\FIOS Training\Documents\548389-1 Position You can append your output with an existing Pl you want to append to. You can also choose the relation to the appended PDF file. Background PDF Layer Watemark (background) Background Resolution	DF file. Select the PDF file position of your output	
(C:\Users\FIOS Training\Documents\548389-1 Position Top You can append your output with an existing PI you want-to append to. You can also choose th relation to the appended PDF file. Background PDF Layer Watemark (background) Background Resolution The superimpose feature will write your output of The best result is achieved if the imposed docu	DF file. Select the PDF file position of your output	
(C:\Users\FIOS Training\Documents\548389-1 Position Top You can append your output with an existing PI you want-to append to. You can also choose th relation to the appended PDF file. Background PDF Layer Watemark (background) Background Resolution The superimpose feature will write your output of The best result is achieved if the imposed docu	DF file. Select the PDF file position of your output	
(C:\Users\FIOS Training\Documents\548389-1 Position Top You can append your output with an existing PI you want-to append to. You can also choose th relation to the appended PDF file. Background PDF Layer Watemark (background) Background Resolution The superimpose feature will write your output of The best result is achieved if the imposed docu	DF file. Select the PDF file position of your output	
(C:\Users\FIOS Training\Documents\548389-1 Position Top You can append your output with an existing PI you want-to append to. You can also choose th relation to the appended PDF file. Background PDF Layer Watemark (background) Background Resolution The superimpose feature will write your output of The best result is achieved if the imposed docu	DF file. Select the PDF file position of your output	
(C:\Users\FIOS Training\Documents\548389-1 Position Top You can append your output with an existing PI you want-to append to. You can also choose th relation to the appended PDF file. Background PDF Layer Watemark (background) Background Resolution The superimpose feature will write your output of The best result is achieved if the imposed docu	DF file. Select the PDF file position of your output	
(C:\Users\FIOS Training\Documents\548389-1 Position Top You can append your output with an existing PI you want-to append to. You can also choose th relation to the appended PDF file. Background PDF Layer Watemark (background) Background Resolution The superimpose feature will write your output of The best result is achieved if the imposed docu	DF file. Select the PDF file position of your output	
United Nat	C:\Users\FIOS Training\Documents\548389-1 Position Top You can append your output with an existing PI you want to append to. You can also choose the relation to the appended PDF file. Background PDF Layer Watermark (background) Background Resolution The superimpose feature will write your output of The best result is achieved if the imposed docu paper format.	DF file. Select the PDF file position of your output	e.

- 6. Once you have all your files to merge, you can click to the save button.
 - JIII SAP

👃 548389-1155-2019-UNF
R55855-1115-2010-LINE

7. Try and error. Top or Bottom.